
WORLEY'S

LIGHTING



Grove I

SM-GR01-013

OVERVIEW

Each Grove I light is truly original with unique wood grain patterns on every piece. This stately and versatile light can be used as a flush mount or wall lamp. All of the wooden components are made in our studio in South Carolina.

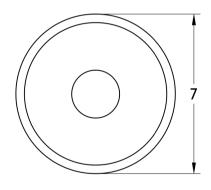
Certifications	UL and cUL damp locations
Lamping	(1) E26, 60W, Bulb not included
Mounting	4", Universal
Lead Time	2-3 weeks
Dimensions	3" depth, 7" width, 7" height
As Shown	Charcoal, Classic Brass

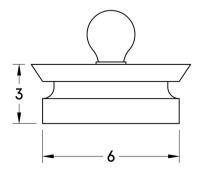
WORLEYSLIGHTING.COM
TRADE@WORLEYSLIGHTING.COM



DIMENSIONS

Overall	3" depth, 7" width, 7" height (without bulb)
Canopy	6" diameter, 2" depth
Shade	7" diameter
Materials	Wood, brass or powder coated steel





FINISHES

Our fixtures come in a variety of wood, metal, porcelain, linen and glass finishes. To discover what finishes are available for this fixture, click the link below or visit the product page on worleyslighting.com.

GROVE I FINISH OPTIONS

Finish samples are available at worleyslighting.com/finishes. For pricing and purchasing, please visit worleyslighting.com or contact us with further questions.